THE BUILT ENVIRONMENT # HEALTH

HALLEY REEVES, MPH, MCP
OFFICE OF COMMUNITY HEALTH PLANNING AND ENGAGEMENT
DIVISION OF PREVENTION AND WELLNESS
MASSACHUSETTS DEPARTMENT OF PUBLIC HEALTH
HALLEY.REEVES@STATE.MA.US





HOW MUCH \$\$
YOU MAKE...





YOUR CULTURAL BACKGROUND

WHERE
YOU ARE
FROM!



MARITAL STATUS

YOUR CULTURAL BACKGROUND

WHERE
YOU ARE
FROM!




MARITAL STATUS


WHERE


YOUR CULTURAL BACKGROUND

> YOU ARE FROM!


YOUR JOB





















SOCIAL

SEXUAL **ORIENTATION** MARITAL STATUS

YOUR CULTURAL BACKGROUND

YOUR RACE

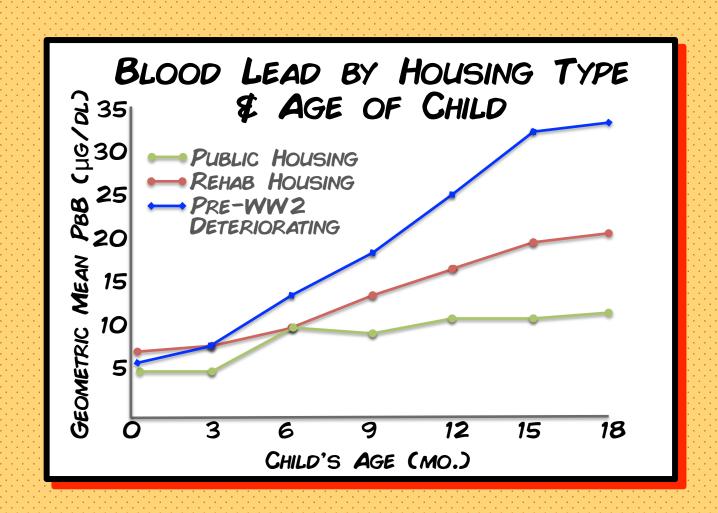
YOUR AGE

YOUR JOB


WHERE YOU ARE FROM!

SOCIAL YOUR MORAL OF THE SETWORKS STORY: MARITAL SEXUAL ALL OF THIS IMPACTS HEALTHUR CULTURAL IN VARIOUS WAYS AND OFTEN UNEQUALLY! ARE YOUR FROM! JOB AGE

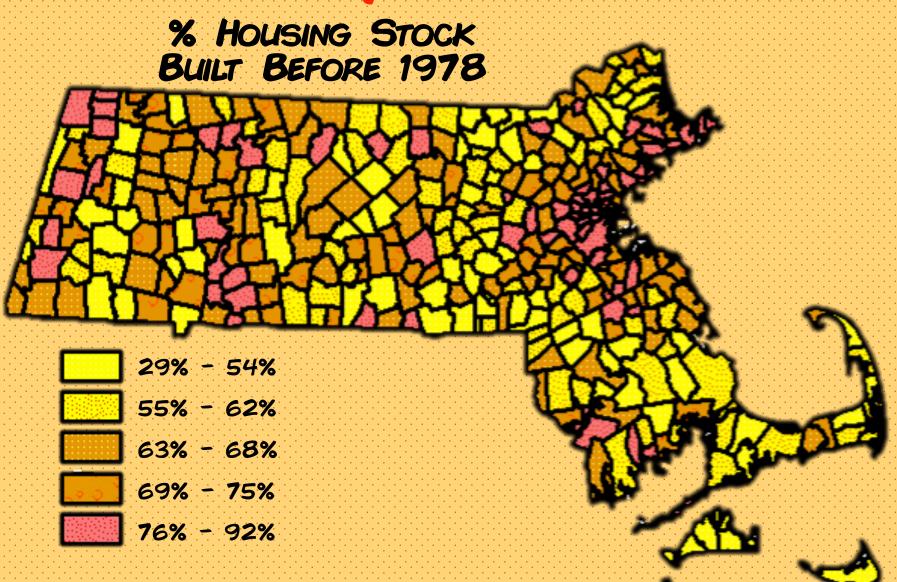
HOUSING & BLOOD LEAD




HOUSING & BLOOD LEAD



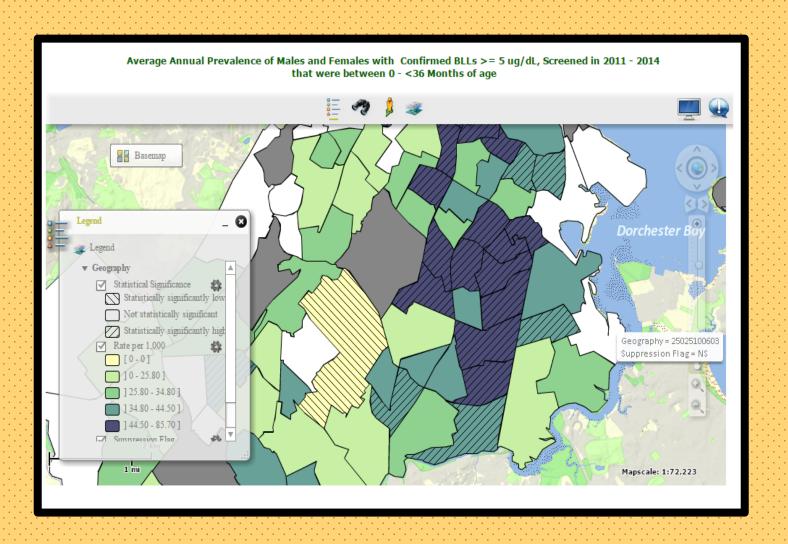
HOUSING & BLOOD LEAD



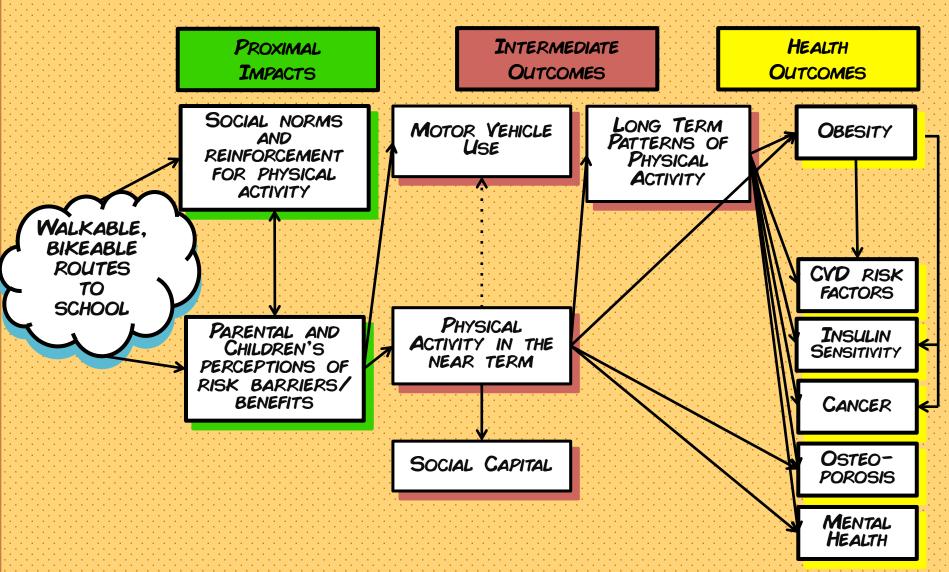




BLOOD LEAD CHILDREN




LOGIC FRAMEWORK FOR WALK/BIKE TO SCHOOL



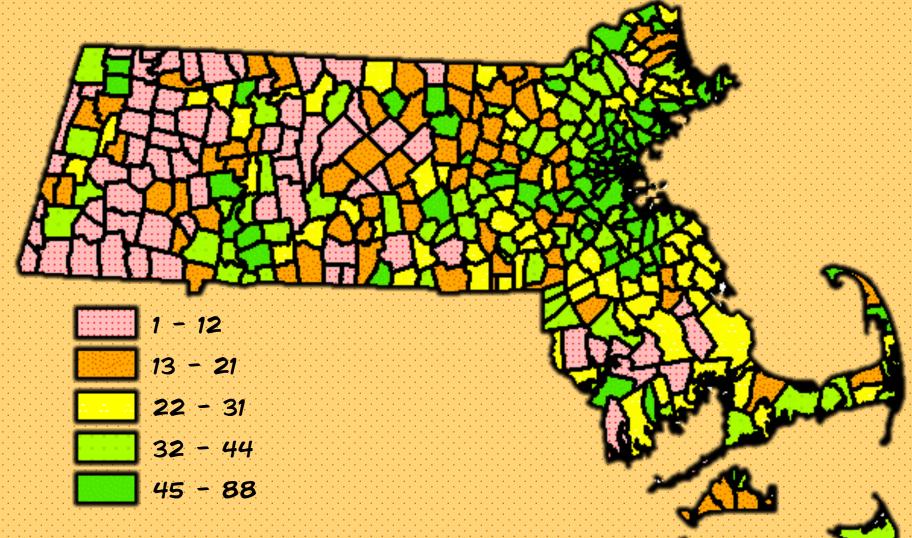
SOURCE: UCLA HEALTH IMPACT ASSESSMENT

PROJECT, 2004

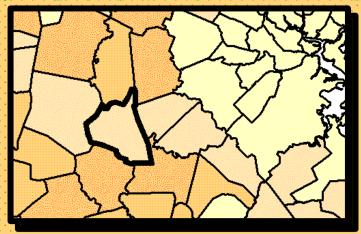




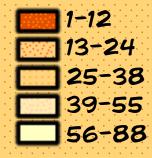




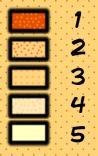
WALKSCORE \$ PHYSICAL ACTIVITY

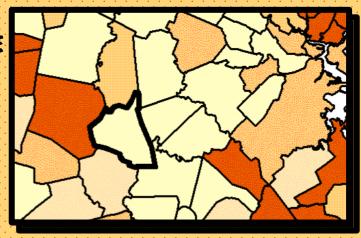




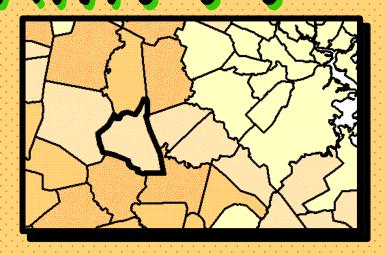


ANY PHYSICAL ACTIVITY IN THE PAST 30 DAYS

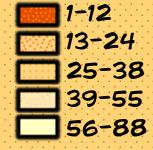




NATICK, HEAVEN ON EARTH???

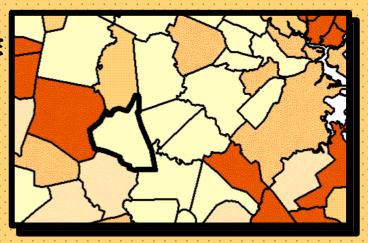






ANY PHYSICAL ACTIVITY IN THE PAST 30 DAYS






HAYING A SUPERMARKET NEARBY MEANS:

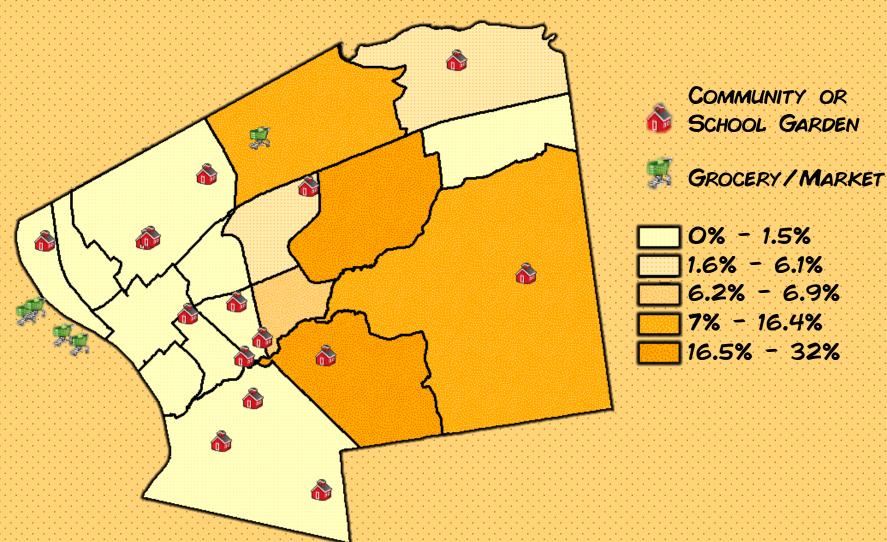
- INCREASED ACCESS TO HEALTHY FOODS
- INCREASED HEALTHY FOOD CONSUMPTION
- · REDUCED OBESITY RATES







PERCENT OF POPULATION WITH LOW ACCESS TO HEALTHY FOODS





HEALTH **BEHAVIORS** 30%

CLINICAL CARE 20%

SOCIAL \$ **ECONOMIC FACTORS**

PHYSICAL ENVIRONMENT 10%

THANK YOU!

HALLEY REEYES, MPH, MCP
OFFICE OF COMMUNITY HEALTH PLANNING AND ENGAGEMENT
DIVISION OF PREVENTION AND WELLNESS
MASSACHUSETTS DEPARTMENT OF PUBLIC HEALTH
HALLEY.REEYES@STATE.MA.US